

Big Fish Lake Fishery Update: Northern Pike Assessment

Joe Stewig Area Fisheries Manager 6/13/15



 \bigcirc

Outline

NOP Management History

NOP Population Summary – Big Fish

> Next Steps

LMB and BLG assessments



>

NOP History

State regulation: 3 fish bag limit – 1> 30" allowed

- > Shift in population size structure
- > High densities of small NOP

Effects on fish community:

- > Predation on stocked Walleye
- Loss of perch as forage species
- Stunted panish populations

Individual Lake Management

- Special/ Experimental Regulation:
- > Fit regulation to individual waters
- Proven effective at shifting size structure

*Regulation proposal – 2004



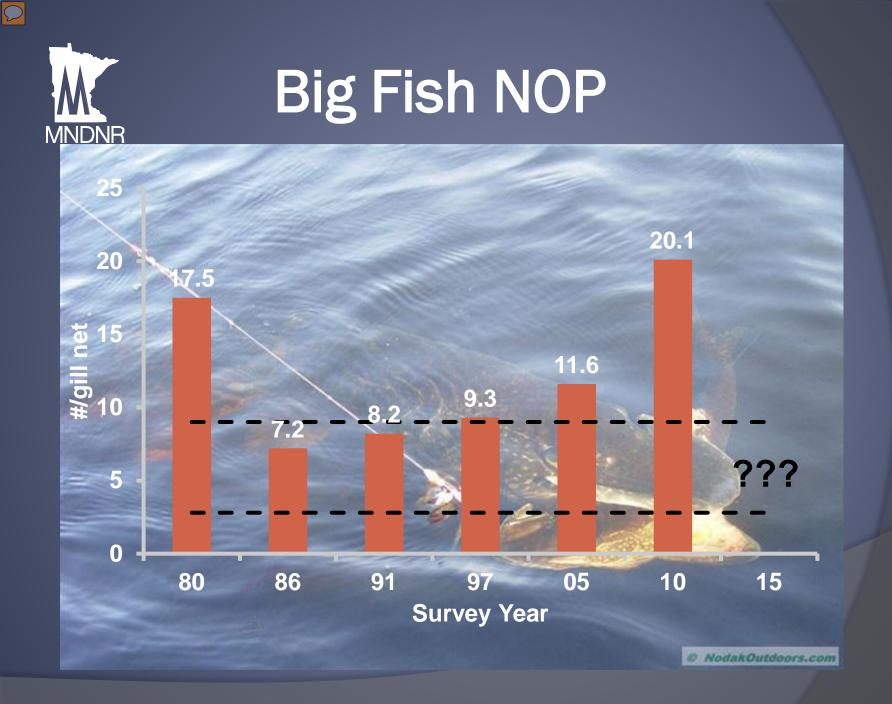
© EricEngbretson/CritterZone.com

MNDNR

Provide harvest opportunity of small pike

Improve densities of medium – large pike

Increase average size of pike.





80

70

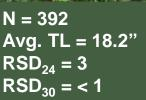
60

20

10

ize Structure

2005 ice-out survey



7 9 11 13 15 17 19 21 23 25 27 29 31 33 35 Length Groups (1-in)





40

35

30

Size Structure

2010 ice-out survey

N = 245 Avg. TL = 17.1" RSD₂₄ = 8 <u>RSD₃₀ = 1</u>

7 9 11 13 15 17 19 21 23 25 27 29 31 33 35 Length Groups (1-in)

EVINALDE



90 80 70 (N) 60 50 40 30 20 10

ize Structure

2015 ice-out survey

N = 495 Avg. TL = 17.1" RSD₂₄ = 3 <u>RSD₃₀ = <</u> 1

7 9 11 13 15 17 19 21 23 25 27 29 31 33 35 Length Groups (1-in)

EVINAUDE



Size Structure

Year	Ν	Avg. TL	RSD ₂₄	RSD ₃₀
2005	392	18.2	3	< 1
2010	245	17.1	8	1
2015	495	17.1	3	< 1



Summary

- NOP Abundance remains high
- Size structure indices unchanged
- Winter Angling declining???
 1992-93 Avg. 81 fish houses
 2003-04 Avg. 19 fish houses
 2013-14 ???

Possible statewide NOP Regulation changes



Next Steps

- Spring NOP Assessment 2015
- Summer Lake Survey July 27 31, 2015
- Review survey data Fall 2015
- Post Access Spring 2016
- Public Input Meeting Summer/Fall 2016
- Recommendation March 1, 2017





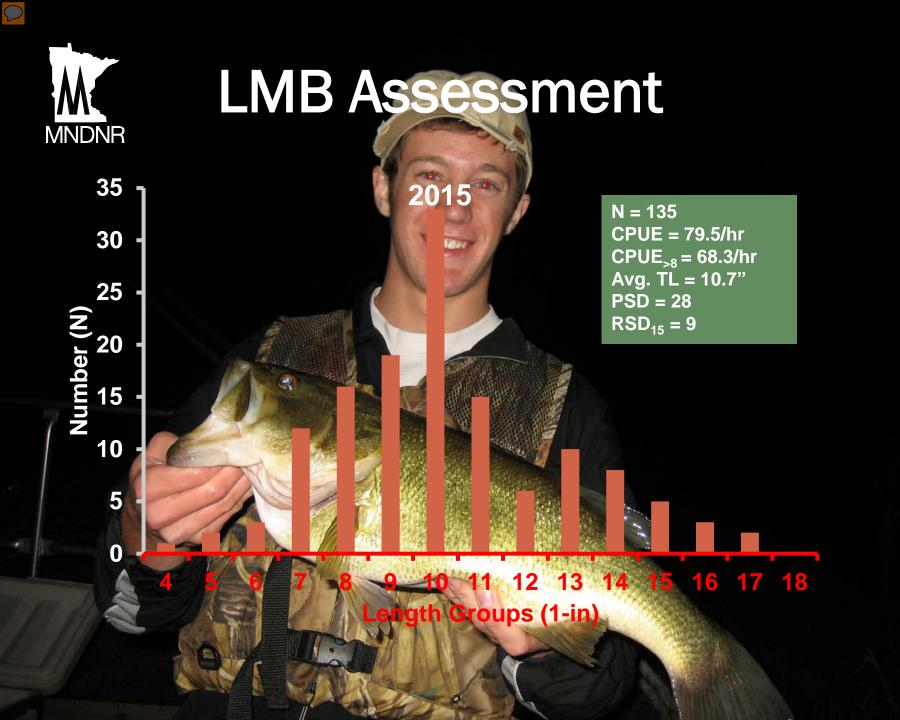
More information on Statewide Northern Pike Zone proposal

http://www.dnr.state.mn.us/pike/index.html



2015 sampling


- Northern Pike Ice-Out Assessment completed
- Largemouth Bass Electrofishing completed
- Bluegill assessment completed
- Curly-leaf pondweed assessment June
- Summer Lake Survey July 27 31
- Emergent Plant mapping July Aug.






LMB Population

Year	Ν	CPUE (#/hr)	Avg. TL (in)	PSD	RSD ₁₅			
2005*	114	86.4	11.7	53	3			
2010	91	91.7	12.0	46	13			
2015*	135	79.5	10.7	28	9			
* - shocked at night								







Contact Information

Montrose Area Fisheries Office
 Ph: 763-675-3301
 Email: joe.stewig@state.mn.us

Montrose Area Web Site

> www.dnr.state.mn.us/areas/fisheries/montrose

DNR Website: www.dnr.state.mn.us



